



NHD-7.0CTP-CAPE-V

Color TFT Liquid Crystal Display Module + BeagleBone Black Cape

NHD- Newhaven Display 7.0- 7.0" Diagonal

CTP- Capacitive Touch Panel with Controller

CAPE- BeagleBone Black Cape

V- Display: NHD-7.0-800480EF-ASXV#-CTP, Premium MVA Type, Wide Temperature

Newhaven Display International, Inc.

2661 Galvin Ct. Elgin IL, 60124

Ph: 847-844-8795 Fax: 847-844-8796

Document Revision History

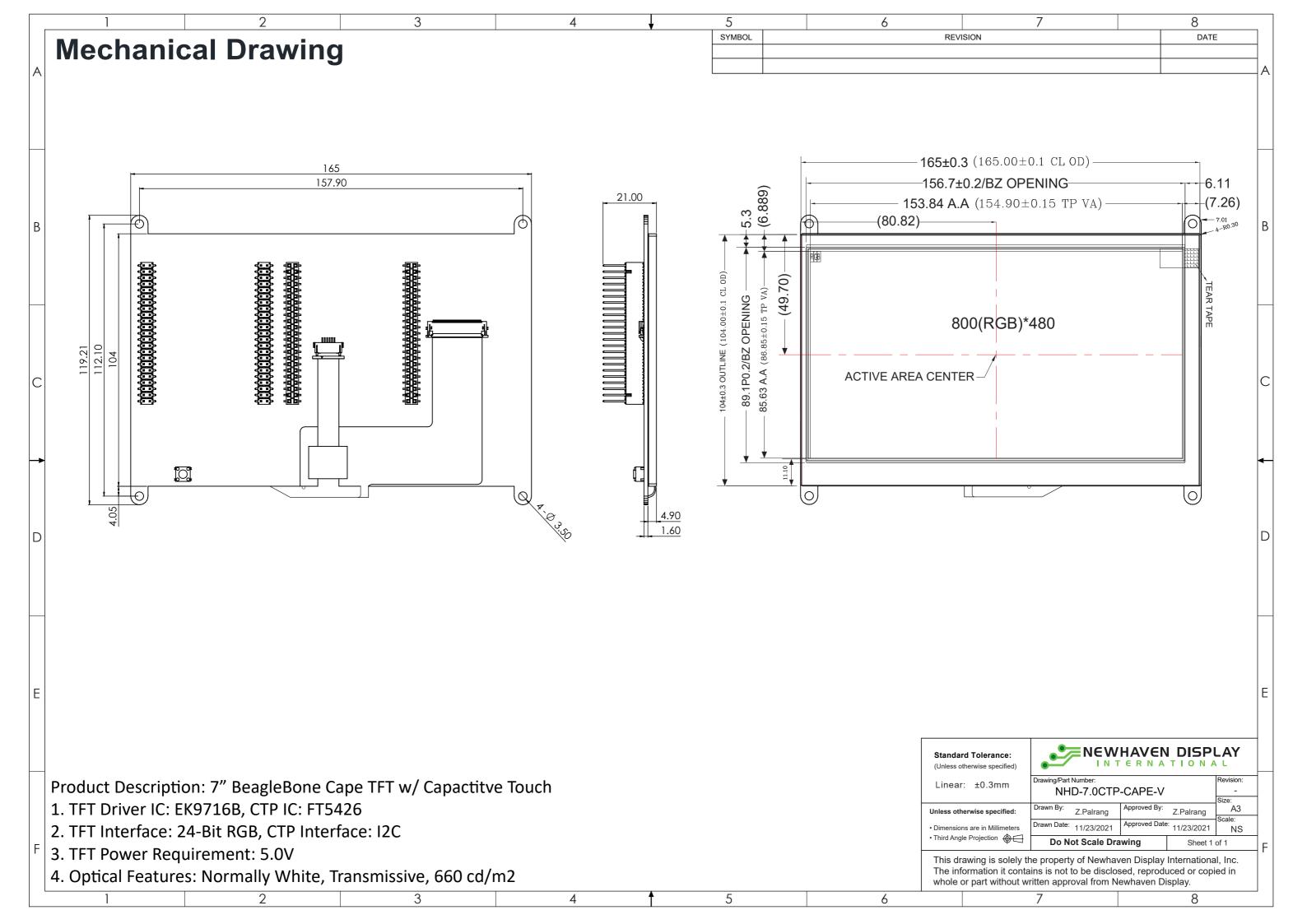
Revision	Date	Description	Changed by	
0	09/22/16	Initial Release	PB	
1	11/12/21	CTP IC Updated to FT5426	ZP	

Functions and Features

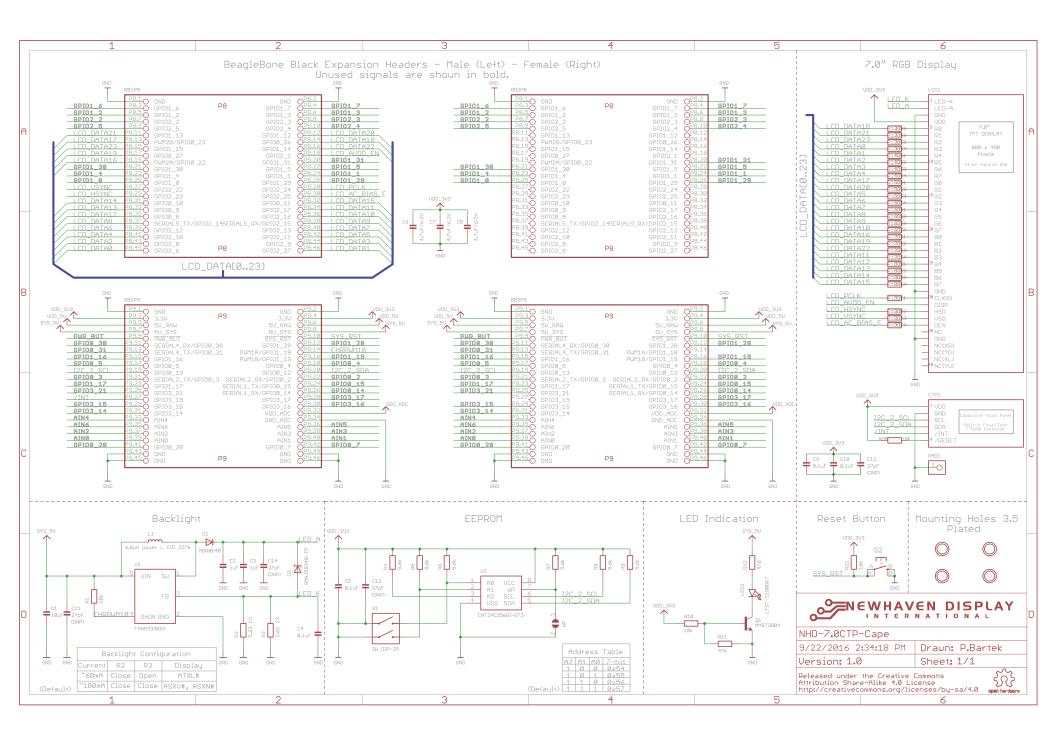
- 800xRGBx480 resolution, up to 16.7M colors
- Wide viewing angle from all sides
- PWM backlight control
- EEPROM w/ on-board dip switches: Supports four cape addresses
- Secondary cape slot
- 4 x 3.5mm mounting holes
- Assembled with NHD-7.0-800480EF-ASXV#-CTP
- Capacitive touch panel with controller
 - o 5 point multi-touch input
 - Gesture input
 - Zoom In/Out
 - Swipe Up/Down/Left/Right

User Guide:

Please download the User Guide at http://www.newhavendisplay.com/userguides/NHD-7.0CTP-CAPE_User_Guide.pdf



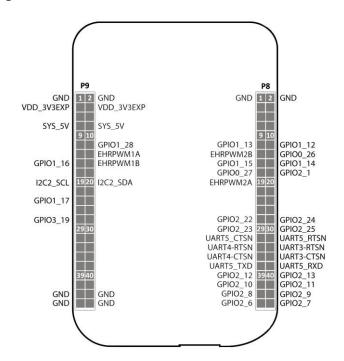
Schematic



Signal Usage

The BeagleBone Black NHD-7.0CTP-CAPE uses 40 signals including:

- VDD 3V3EXP
- SYS_5V
- DGND
- GPIO1 28
- EHRPWM1A
- GPIO1 16
- GPIO1 19
- I2C2_SCL
- I2C2 SDA
- GPIO1 17
- GPIO3 19
- LCD_VSYNC
- LCD HSYNC
- LCD_PCLK
- LCD_DATA[0..23]
- LCD_AC_DATA_EN
- GPIO2_1



EEPROM

On the NHD-7.0CTP-CAPE there is an EEPROM which is used to configure the BeagleBone Black with the appropriate configuration in order to use the Cape.

EEPROM Details				
EEPROM Support	Yes			
Board Name	nhd7cape			
Version	00A0			
Manufacturer	Newhaven Display			
Part Number	NHD-7.0CTP-CAPE			
Pins Used	40			

Note:

Some EEPROM content refers to LCD7 00A3 which is made by CircuitCo and the nh7cape 00A0 which is made by Cembsoft. This is due to how the BBB identifies the CAPE and what drivers to apply to it.

All references to CircuitCo (LCD7) and Cembsoft (nh7cape) remain the property of CircuitCo and Cembsoft. They are not affiliated to Newhaven Display in any way.

The Beaglebone, Beaglebone Black and Beagleboard remains the property of beaglebone.org. All references to the words Beaglebone, Beaglebone Black, Beagleboard are licensed under a Creative Commons AttributionShare Alike 3.0 license.

Display Information

TFT:

NHD-7.0-800480EF-ASXV#-CTP - Premium 7.0" TFT, 800x480 Pixels, 24-bit Parallel RGB Interface, w/ Projected Capacitive Touch Panel.

Please download specification at http://www.newhavendisplay.com/specs/NHD-7.0-800480EF-ASXV-CTP.pdf

Electrical Characteristics

Item	Symbol	Condition	Min.	Тур.	Max.	Unit
Operating Temperature Range	T _{OP}	Absolute Max	-20	-	+70	°C
Storage Temperature Range	T _{ST}	Absolute Max	-30	-	+80	°C
Supply Voltage	V_{DD}	-	4.8	5.0	5.5	V
Supply Current	I _{DD}	$V_{DD} = 5V$	-	1	1.5	Α
"H" level input	Vih	-	2.2	-	V_{DD}	V
"L" level input	VII	-	GND	-	0.8	V

Optical Characteristics

Item		Symbol	Condition	Min.	Тур.	Max.	Unit	
Optimal Viewing Angles	Тор		φΥ+	CR ≥10	-	70	-	0
	Bott	om	φΥ-		-	70	-	0
	Left		θХ-		-	70	-	0
	Righ	t	θX+		-	70	-	0
Contrast Ratio		CR	-	-	400	-	-	
Luminance		Lv	I _{LED} = 180 mA	530	660	-	cd/m ²	
Response Time		$T_R + T_F$	$T_{OP} = 25^{\circ}C$	-	25	35	ms	
		D - d	X_R	-	0.535	0.585	0.635	-
	Red	Y_R	-	0.293	0.343	0.393	-	
			χ_{G}	-	0.282	0.332	0.382	-
Chromaticity		Green	Y _G	-	0.575	0.625	0.675	-
			X _B	-	0.103	0.153	0.203	-
		Blue	Y _B	-	0.096	0.146	0.196	-
	•	\A/I=!+-	X _W	-	0.257	0.307	0.357	-
		White	Yw	-	0.335	0.385	0.435	-

Capacitive Touch Panel Material Characteristics:

Property	Requirement	Unit
IC	FT5426	1
ITO Glass thickness	0.55	mm
Surface Hardness	≥6	Н
Light transmission	82%	-
Operating Humidity	20~90	RH
Storage Humidity	20~90	RH

Quality Information

Test Item	Content of Test	Test Condition	Note
High Temperature storage	Endurance test applying the high storage	+80°C , 96hrs	2
	temperature for a long time.		
Low Temperature storage	Endurance test applying the low storage	-30°C , 96hrs	1,2
	temperature for a long time.		
High Temperature	Endurance test applying the electric stress	+70°C, 96hrs	2
Operation	(voltage & current) and the high thermal		
	stress for a long time.		
Low Temperature	Endurance test applying the electric stress	-20°C , 96hrs	1,2
Operation	(voltage & current) and the low thermal		
	stress for a long time.		
High Temperature /	Endurance test applying the electric stress	+60°C, 90% RH, 96hrs	1,2
Humidity Operation	(voltage & current) and the high thermal		
	with high humidity stress for a long time.		
Thermal Shock resistance	Endurance test applying the electric stress	-20°C,30min -> 25°C,5min -	
	(voltage & current) during a cycle of low	>70°C,30min = 1 cycle	
	and high thermal stress.	10 cycles	
Vibration test	Endurance test applying vibration to	10-55Hz , 15mm amplitude.	3
	simulate transportation and use.	60 sec in each of 3 directions	
		X,Y,Z	
		For 15 minutes	
Static electricity test	Endurance test applying electric static	VS=800V, RS=1.5kΩ, CS=100pF	
	discharge.	One time	

Note 1: No condensation to be observed.

Note 2: Conducted after 4 hours of storage at 25°C, 0%RH.

Note 3: Test performed on product itself, not inside a container.

Precautions for using LCDs/LCMs

See Precautions at www.newhavendisplay.com/specs/precautions.pdf

Warranty Information

See Terms & Conditions at http://www.newhavendisplay.com/index.php?main_page=terms